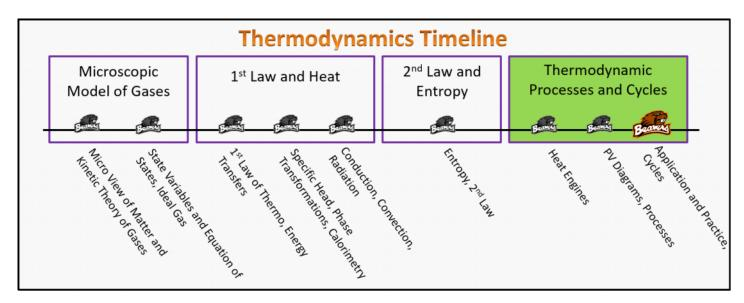
# Thermodynamics Foundation Stage (PC.2.L3)

## Lecture 3 Application and Practice, Cycles



#### Textbook Chapters (\* Calculus version)

- o BoxSand :: KC videos ( Thermodynamic Cycles)
- Knight (College Physics : A strategic approach 3<sup>rd</sup>) :: N/A
- o \*Knight (Physics for Scientists and Engineers 4<sup>th</sup>) :: 21.2; 21.3; 21.4; 21.6
- o Giancoli (Physics Principles with Applications 7th) :: N/A

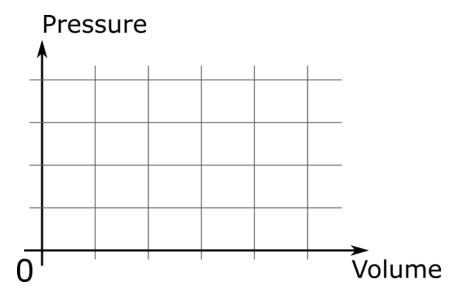
#### Warm up

#### PC.2.L3-1:

**Description:** Sketch the curves on a PV diagram given the type of process.

Learning Objectives: [?] - Can you identify the objectives from the previous lecture, and this lecture, that this question is relevant to?

**Problem Statement:** On the PV diagram below, sketch a curve that represents an ideal gas taken through an isobaric process that doubles the volume from one equilibrium state to another equilibrium state. After the gas is at this new equilibrium state, then sketch the curve that represents taking the gas thorough an isochoric doubling of pressure to a third equilibrium state. Finally, the gas is taken back to its original equilibrium state via one more isobaric compression and isochoric decrease in temperature.



#### **Selected Learning Objectives**

1. Coming soon to a lecture template near you.

#### **Key Terms**

- o Thermodynamic cycle
- Efficiency

#### **Key Equations**

#### **Key Concepts**

Coming soon to a lecture template near you.

#### Questions

#### Act I: Isochoric

#### PC.2.L3-2:

**Description:** Use a PV diagram to determine net work for a cycle. Determine efficiency given net heat in. (4 minutes + 2 minutes + 3 minutes + 3 minutes)

Learning Objectives: [1, 12, 13]

**Problem Statement:** Consider the PV diagram shown below.

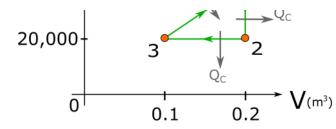
(a) What are the units of the area enclosed by the cycle? Hint: Pressure is force per area.

(1) 1,000 N·m





- (2) 1,000 J
- (3) 1,000 kg·m<sup>2</sup>/s<sup>2</sup>
- (b) What is the sign of the net work?
  - (1) Positive
  - (2) Negative
  - (3) Zero
- (c) Is this a heat pump or a heat engine?



- (d) What is the efficiency of this cycle?
- (e) Is there more total heat entering or exiting the system in a complete cycle?

### PC.2.L3-3:

**Description:** Identify the most commonly used physics when analyzing a cycle problem. (3 minutes)

Learning Objectives: [1, 12, 13]

**Problem Statement:** As an up-and-coming thermal engineer you decide to get a few tattoos regarding thermodynamic cycles. Which of the following equations/concepts would you get on your sleeve if you plan to attend Thermo U?

- (1)  $\Delta E^{TH} = 3/2 N k_B \Delta T$
- (2)  $\Delta \mathbf{E}^{\mathsf{TH}} = \mathbf{W} + \mathbf{Q}$
- (3)  $PV = Nk_BT$
- (4) Work = ± area under PV curve
- (5)  $\mathbf{Q}/\Delta \mathbf{t} = \mathbf{k} \mathbf{A} \Delta \mathbf{T} / \mathbf{L}$
- (6)  $\mathbf{Q}/\Delta \mathbf{t} = \mathbf{e} \, \boldsymbol{\sigma} \, \mathbf{A} \, \mathbf{T}^4$

#### PC.2.L3-4:

**Description:** Cycle problem. (30 minutes)

#### Learning Objectives: [1, 12, 13]

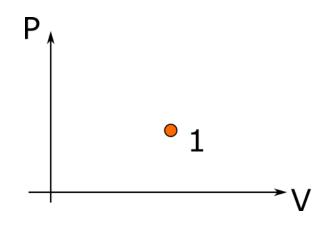
Problem Statement: 25 moles of an ideal monatomic gas undergoes a thermodynamic cycle consisting of three processes:

Process  $1 \rightarrow 2$ :: Compression with (P V) = Constant, from  $P_1 = 100$  kPa,  $V_1 = 1.6$  m3 to  $V_2 = 0.2$  m3.

Process  $2 \rightarrow 3$ :: Constant pressure to  $V_3 = V_1$ .

Process  $\mathbf{3} \rightarrow \mathbf{1}$ :: Constant volume with  $\mathbf{E_1}$  -  $\mathbf{E_3}$  = -3549 kJ.

- (a) Use the PV diagram to the right to sketch this cycle.
- (b) Is this a power or refrigeration cycle?



(c) Given  $P_1$ ,  $V_1$ , and n, what is  $T_1$ ?

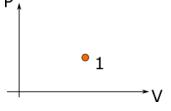
(d)	What is the	pressure	at equilibriu	ım state 2?

- (e) What is the temperature at equilibrium state 3?
- (f) Which of the following quantities are zero?
  - (1)  $\Delta E^{TH}_{1 \text{ to 2}}$
  - (2)  $\Delta E^{TH}_{2 \text{ to } 3}$
  - (3)  $\Delta E^{TH}_{3 \text{ to } 1}$
  - (4)  $\Delta E^{TH}_{Total}$

<b>n</b> = 25 moles	1	2	3
<b>P</b> (kPa)	100		
<b>V</b> (m <sup>3</sup> )	1.6	0.2	
T (K)			

	<b>1</b> → <b>2</b>	<b>2</b> ightarrow <b>3</b>	<b>3</b> → <b>1</b>	Complete Cycle
Δ <b>E</b> <sup>TH</sup> (kJ)			-3549	
<b>W</b> (kJ)				
<b>Q</b> (kJ)				

(a) What is the change in thermal energy from 2 to 2?



(5) $W_{1to2}$ (8) while the change in the (6) $W_{2to3}$	ınan enengy nic	JII <b>∠</b> (∪ <b>3</b> !			
(7) $W_{3 \text{ to 1}}$ (h) What is the heat transfer f (9) $Q_{1 \text{ to 2}}$ (10) $Q_{2 \text{ to 3}}$ (11) $Q_{3 \text{ to 1}}$ (12) $Q_{\text{Total}}$	rom <b>3</b> to <b>1</b> ?				
(i) Which function would you use to calculate the work from 2 to 3	?	<b>(j)</b> Is	the work fron	n <b>2</b> to <b>3</b> posi	tive or negative?
(1) $P \Delta V$ (2) $- P \Delta V$ (3) $n R T \ln(V_f/V_i)$ (4) $- n R T \ln(V_f/V_i)$ (5) $P V \ln(V_f/V_i)$ (6) $- P V \ln(V_f/V_i)$					
(k) Calculate the heat from 2 to 3.		1 → 2	2 → 3	<b>3</b> → <b>1</b>	Complete Cycle
	ΔE <sup>TH</sup> (kJ)	<b>-</b> / <b>-</b>	2 / 3	-3549	complete cycle
	<b>W</b> (kJ)				
(I) Which function would you use to calculate the work from 1 to 2?	<b>Q</b> (kJ)				
(1) $P \Delta V$ (2) $- P \Delta V$ (3) $n R T \ln(V_f/V_i)$ (4) $- n R T \ln(V_f/V_i)$ (5) $P V \ln(V_f/V_i)$ (6) $- P V \ln(V_f/V_i)$		te the heat f he table of e			
(m) Is the work from 1 to 2 positive or negative?					
(p) Calculate the efficiency of this cycle.					

1. Coming soon.

#### Hints

PC.2.L3-1: No hints.

PC.2.L3-2: No hints.

PC.2.L3-3: No hints.

PC.2.L3-4: No hints.